


# THE BMW 4 SERIES COUPÉ.





# ALL BMW MODELS IN ONE APP.

DOWNLOAD THE **BMW Products** APP NOW AND DISCOVER THE PLEASURE OF DRIVING.





# INNOVATION AND TECHNOLOGY.







Driver assistance **21** Safety



Connectivity and infotainment **23** Comfort and functionality


# EQUIPMENT.



Models and Lines



Additional equipment



Exterior colours




Interior colours



Wheels and tyres



Original BMW Accessories



Technical data







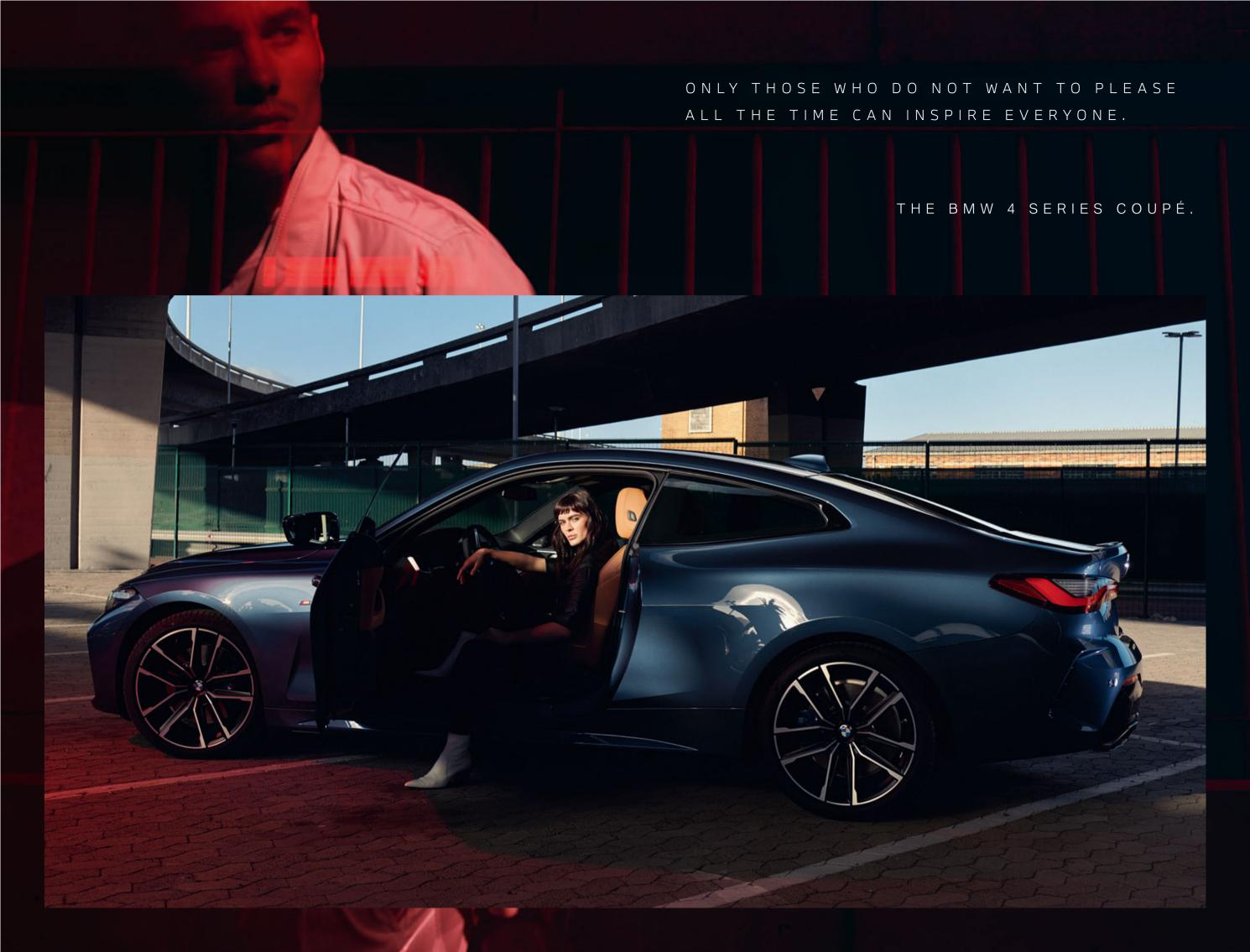


IMITATION IS INEVITABLE.









□ Optional equipment



# ENGINE HIGHLIGHTS OF THE BMW 4 SERIES COUPÉ.

# M440i xDrive<sup>3</sup> with mild hybrid technology

M TwinPower Turbo 6-cylinder petrol engine with 275 kW and 500 Nm torque (plus 8 kW with mild hybrid technology) Acceleration 0-100 km/h: 4.5 s Top speed: 250 km/h<sup>1</sup> Combined consumption<sup>2</sup>: 7.5–8.2 I/100 km Combined CO<sub>2</sub> emissions<sup>2</sup>: 170–186 g/km

### 430i

BMW TwinPower Turbo 4-cylinder petrol engine with 180 kW and 400 Nm torque Acceleration 0–100 km/h: 5.9 s Top speed: 250 km/h<sup>1</sup> Combined consumption<sup>2</sup>: -<sup>4</sup> Combined CO<sub>2</sub> emissions<sup>2</sup>: -4

- For added traction, driving dynamics and safety, the BMW xDrive all-wheel drive system\* provides variable drive power distribution to the front and rear axles.
- ☐ The **variable sport steering\*** including Servotronic continuously adjusts the steering effort required and steering force depending on the current speed and on the angle of the steering wheel.
- ☐ The **Adaptive M suspension** with variable shock absorber adjustment offers the choice between comfortable and sporty suspension design.
- ☐ The **M sport differential\*** optimises traction and driving stability when driving dynamically or on different road surfaces.

# M SPORT BRAKES

☐ The M Sport brake<sup>5,</sup> \* has four-piston fixed calipers at the front and singlepiston floating calipers at the rear in Blue metallic with the M logo and features larger brake discs to ensure an outstanding braking performance. Adapted to the vehicle's very high dynamic potential, it also allows an exceptional athletic driving style and excellent braking on wet surfaces.

# STANDARD SUSPENSION

■ The Standard suspension offers a high level of precision, agility and suspension comfort. This is made possible by a double-joint spring-strut front axle made of aluminium and an elaborately designed five-arm rear axle, along with the highly meticulous finetuning of all components.

### MILD HYBRID TECHNOLOGY

☐ Mild hybrid technology\* saves fuel by recovering braking energy and supports the combustion engine during acceleration.

### STEPTRONIC SPORT TRANSMISSION

☐ The 8-speed Steptronic Sport transmission\* offers incredibly sporty gear changes. Whether automatic or manual using gearshift paddles or selector lever.

### M TECHNOLOGY PACKAGE

☐ The M Technology package<sup>6</sup> includes an optimised cooling package and a reinforced M Sport brake, so that optimal performance is ensured, even in sporting use.

### M SPORT SUSPENSION

☐ M Sport suspension\* is notable for a more dynamic suspension with tighter damper settings.



- $^{\rm 2}$  Official data for fuel consumption and  ${\rm CO_2}$  emissions was determined in accordance with the prescribed measuring procedure and corresponds to European Regulation (EC) 715/2007 in the applicable version. For ranges, data determined as per WLTP
- takes into account any optional equipment (available on the German market in this case). For vehicles that have been newly type approved since 1 January 2021, only the official data according to WLTP exists. For more information about NEDC and WLTP measuring procedures visit www.bmw.com/wltp
- please contact your local BMW Partner.
- <sup>4</sup> Provisional figures; any missing figures were unavailable at the time of publication. <sup>5</sup> Only available for the M440i, M440i xDrive, M440d xDrive and M Sport package.
- 6 Only available for M440i and M440i xDrive.

\* The availability of some equipment features and functions depends on engine variants or additional options. The market and production availability may vary. You can find detailed information about terms, standard and optional equipment at **www.bmw.com** or at your BMW Partner.

- Standard equipment
- □ Optional equipment

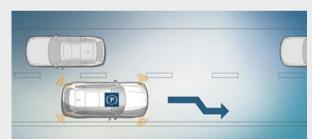
- □ **Driving Assistant Professional**<sup>1,\*</sup> offers optimum comfort and safety during critical or monotonous traffic situations. Apart from the contents of the Driving Assistant, it also includes Steering and Lane Control Assistant with extended functions, Emergency Stop Assistant and Lane Keeping Assistant with active side collision protection.
- □ Active Cruise Control with Stop&Go function maintains within a speed range of 30 to 160 km/h a pre-defined distance from the vehicle ahead, including stopping and restarting in stop-and-go traffic. Speed Limit Assist allows the takeover of speed limits in the cruise control. The front collision warning with brake intervention reacts to stationary vehicles, pedestrians
- ☐ The Steering and Lane Control Assistant with extended **functions\*** can be activated to support you in monotonous traffic situations. It helps you to keep the vehicle in the centre of its lane, assists you in narrow places and, with active route guidance, makes navigation on motorways easier.

- □ **Parking Assistant Plus<sup>2, 3, \*</sup>** makes parking and manoeuvring the vehicle easier. It features among others the Surround View system including Top View, Panorama View, Remote 3D View, as well as a lateral parking aid, the emergency braking function Active Park Distance Control, Parking Assistant with longitudinal and lateral guidance and Reversing Assistant.
- ☐ The **Reversing Assistant**<sup>2</sup>, \* stores the last 50 m of the driven path in forward travel up to 35 km/h, so that it can be retracted if required. You are relieved of the steering work and can concentrate on monitoring the vehicle environment.
- ☐ The **Assisted View\*** provides real-time information on the vehicle surroundings collected by various assistance systems. Thanks to an animated 3D display in the instrument cluster, you can clearly see how your vehicle perceives the current traffic situation and thus understand how the systems work.

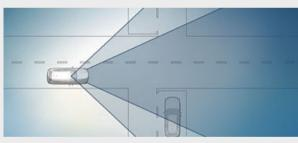


- Function may be limited in darkness, fog or bright glare.
- $^{\rm 2}$  The driver is responsible for constantly monitoring the automated parking procedure in accordance with local road laws.
- <sup>3</sup> Only available for M440i, M440i xDrive and M440d xDrive.
- \*The availability of some equipment features and functions depends on engine variants or additional options. The market and production availability may vary. You can find detailed information about terms, standard and optional equipment at  $\mathbf{www.bmw.com}$  or at your BMW Partner.







□ In the event of a medical emergency, the **Emergency Stop** □ The **junction warning\*** with brake intervention detects **Assistant\*** can drive the vehicle for a short period of time and bring it to a standstill.



traffic lights, traffic signs and vehicles crossing and helps to avoid accidents.



☐ The Adaptive **BMW Laserlight\*** extends the maximum illumination range in high-beam mode to up to 550 m.

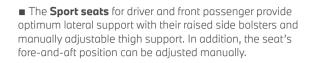


☐ The preventive occupant protection **Active Protection** takes precautions in critical situations.

So connected, you're free.

■ Standard equipment

□ Optional equipment



□ Even before the engine has reached its running temperature, the **seat heating for driver and front passenger** provides pleasant warmth, adjustable in three levels. The heat elements warm the surface of the seat, the side bolsters, and the entire contact surface of the backrest.

□ The **Comfort Access²** makes it possible to open all of the vehicle doors and the luggage compartment, without using the key. When approaching, the welcome greeting is activated even before the doors unlock automatically.

- □ **Automatic tailgate operation** allows the convenient opening and closing of the tailgate by simply pressing the button located in easy reach in the door panelling or on the vehicle key. The tailgate can also be opened in the conventional manner, using the outside handle, and closed pressing a button on the inside of the tailgate.
- ☐ In warm weather, the front **active seat ventilation\*** provides a cool and pleasant seat temperature, resulting in a more comfortable driving experience. Air vents in the seat surfaces and backrests blow air through the perforated seat covers. The intensity of the airflow is selected from three available settings.
- □ The **Automatic air conditioning** with 3-zone control and automatic temperature control features separate controls for you and your front passenger, as well as for the passengers in the rear. It also includes Automatic Air Recirculation (AAR), a micro active carbon filter, a fog and solar sensor, as well as rear air vents with a digital display.

# Set of the last of

# **CONNECTED MUSIC**

□ Enjoy countless millions of songs on the road. Connected Music\* with Spotify means your favourite tracks are always with you – directly in your BMW, with no detours.

# **SMARTPHONE INTEGRATION**

□ With smartphone integration¹, your vehicle supports Apple CarPlay and Android Auto. This way, you can access your usual apps in the vehicle.

# CONNECTED PACKAGE PROFESSIONAL

☐ Prepared for everything: with the Connected Package Professional\*, you can secure the most important services from BMW ConnectedDrive.

# BMW INTELLIGENT PERSONAL ASSISTANT

☐ The BMW Intelligent Personal Assistant\* is your personal vehicle expert. It allows you to operate numerous vehicle functions using natural language.

# REAL TIME TRAFFIC INFORMATION BMW (

□ From traffic jams to roadworks. Real Time Traffic Information\* will find you the quickest and best way to your destination.

# **BMW OPERATING SYSTEM 7**

☐ The innovative operating concept of the BMW Operating System 7\* enables even easier operation of vehicle functions via e.g. speech, touch screen and iDrive Controller.

<sup>&</sup>lt;sup>1</sup> Smartphone integration is permanently available in the vehicle. It includes Apple CarPlay and Android Auto. Due to possible future technical developments (e.g. of mobile phones), the usability of the Apple CarPlay or Google Android Auto service cannot be guaranteed permanently. CarPlay is a trademark of Apple Inc. Android Auto is a trademark of Google LLC.

<sup>&</sup>lt;sup>2</sup> Prerequisite is a BMW ConnectedDrive account and a compatible smartphone. For customers with a non-compatible smartphone, a high-quality Key Card is provided.

<sup>\*</sup>The availability of some equipment features and functions depends on engine variants or additional options. The market and production availability may vary. You can find detailed information about terms, standard and optional equipment at www.bmw.com or at your BMW Partner.

■ Standard equipment □ Optional equipment





■ The black Sport leather steering wheel with four spokes features a Pearl Chrome decorative trim. A thick rim and contoured thumb rests provide an exceptionally pleasant, high-grip feel.

# Selected base model equipment features:

- 17" light alloy wheels V-spoke style 778
- Cloth/Sensatec combination
- Interior trim finishers Black high-gloss
   BMW Live Cockpit, 8.8" Control Display with touch function, analogue instrument cluster with 5.1" display
- Sport leather steering wheel
- Multifunction buttons on the steering wheel
- Automatic air conditioning
- Standard seat for driver and front passenger
- Floor mats in velour
- Steptronic transmission
- LED headlights





■ The Sport seats for driver and front passenger provide optimum lateral support with their raised side bolsters and manually adjustable thigh support. In addition, the seat's fore-and-aft position can be adjusted manually.



 $\Box$  18" light alloy wheels V-spoke style 780 Bicolour Orbit Grey, gloss-lathed, wheel size 7.5J x 18 with 225/45 R18 tyres.



 $\Box$  18" light alloy wheels Double-spoke style 782 Bicolour Jet Black uni, gloss-lathed,wheel size 7.5J  $\times$  18 with 225/45 R18 tyres.

■ Standard equipment □ Optional equipment





■ The M Leather steering wheel including multifunction buttons, an M badge and an integrated driver-side airbag is featured in three-spoke design. With a steering wheel rim in leather 'Walknappa' Black with black stitching and contoured thumb rests, it provides a direct, athletic steering experience.

### M Sport package exterior equipment:

- M Aerodynamics package with front apron, side sills and rear apron in body colour with two-piece diffuser insert in Dark Shadow metallic and Black high-gloss
- LED foa light:
- 18" M light alloy wheels Double-spoke style 848 M Bicolour Jet Black with mixed tyres; other wheels available
- M Sport suspension incl. Variable sport steering; other suspensions available
- M high-gioss Shadow Line, alternatively BMW Individual Exterior Line Aluminium satinised
- M designation on the sides
- Roof trim strip in body colour
- ☐ Tailpipe trims in Chrome high-gloss\*, alternatively in Black high-gloss
- ☐ Exclusive M Portimao Blue metallic paintwork; other paintwork available


# M Sport package interior equipment:

- M entry sills
- M driver footrest and M pedals
- Sport seats for the driver and front passenger in Alcantara/Sensatec combination with perforation and Blue contrast stitching; other upholsteries available
- M leather steering wheel
- Vehicle key with exclusive M logo
- M anthracite headliner
- M interior trim finishers in Aluminium Tetragon; other trims available





☐ The multi-adjustable M Sport seats\* with bucket seat character and partly integrated headrest provide excellent lateral support for you and your front passenger. In addition, the backrest width can be individually adjusted. Their special design with black M logo highlights the vehicle's athletic capabilities.



■ 18" M light alloy wheels Double-spoke style 848 M Bicolour Jet Black with mixed tyres, gloss-lathed, wheel size front 7.5J x 18 with 225/45 R18 tyres, wheel size rear 8.5J x 18 with 255/40 R18 tyres.



□ 19" M light alloy wheels Double-spoke style 797 M Bicolour Jet Black matt with mixed tyres and run-flat tyres, gloss-lathed, wheel size front 8J x 19 with 225/40 R19 tyres, wheel size rear 8.5J x 19 with 255/35 R19 tyres.



M anthracite headliner: headliner, parcel shelf and the body pillar trim panels feature Anthracite cloth.

■ Standard equipment

□ Optional equipment

You will feel, hear and see the difference: The BMW M440i xDrive Coupé boasts a 275 kW M TwinPower Turbo 6-cylinder petrol engine. The specifically tuned M Sport suspension as well as the sensitive variable sport steering guarantee absolute control thanks to particularly precise steering and cornering behaviour. The design also sets highlights in terms of dynamics: From the vertical BMW kidney grille with mesh design to the double-flanged exhaust tailpipes, from the M leather steering wheel to the ergonomic sport seats, numerous details add to the powerful character and spread a true racing feeling in everyday life.







■ The M rear spoiler emphasises the vehicle's athletic silhouette and reduces unwanted aerodynamic uplift.



■ Aerodynamic components ensure an even sportier appearance. The M Aerodynamics package consists of a front and rear apron as well as the side skirts. The insert in the rear bumper panel is finished in black high-gloss.



■ The model inscription of the BMW M440i xDrive can be found on the right side of the tailgate and is executed in Cerium Grey.



 $\square$  The all-digital instrument cluster creates an adrenaline-loaded ambience in the cockpit with its exclusive "M440i" model designation, which is further enhanced by the compact M leather steering wheel with gearshift paddles.

# BMW INDIVIDUAL.

THE EXPRESSION OF PERSONALITY.



The sporting and elegant character of the BMW 4 Series Coupé is impressively underlined by the BMW Individual Dravite Grey metallic paint finish. The refinement of the dark grey basic colour with yellow Xirallic pigments creates a unique effect that is particularly visible in intense sunlight.



Only selected and flawless premium leather is used for the BMW Individual full leather trim 'Merino' Fiona Red/Black. An elaborate natural tanning process brings out the voluminous, breathable and durable character exceptionally well.



The interior trim finishers in BMW Individual fine-wood trim 'Fineline' black with silver effect open-pored round out the interior with their modern and particularly elegant look.

If someone decides, then you: BMW Individual offers you a wide range of options to customise the BMW 4 Series Coupé according to your personal wishes. Add your personal driving experience to the typical BMW driving pleasure. Choose what suits you the most from particularly high-quality equipment. Whether with fascinating paintwork, impressive full leather trim or perfectly coordinated, high-quality details. Turn your inspiration into the perfect design with a vehicle that meets your expectations down to the very last detail. BMW Individual – an expression of personality.



 $\square$  As part of the intelligent lightweight construction concept, the M Carbon roof helps to reduce the vehicle's weight. It consists of carbon-fibre reinforced plastic (CFRP) and is 7 kg lighter than the comparable steel standard roof. That way, the centre of gravity of the vehicle is shifted downwards and the driving dynamics are increased.



 $\ \square$  In laser high-beam mode, the Adaptive BMW Laserlight\* illuminates a range of up to 550 m, nearly twice as far as that of conventional headlights. Better visibility in the dark significantly increases safety. Blue accents and the lettering "BMW Laser" in the headlight also underline the technological standards and the sportiness of the vehicle.



☐ The M lights Shadow Line include a black finish of all chrome elements in the headlights, creating an unmistakable design.



 $\square$  The M Carbon exterior package<sup>2</sup> underlines the athletic demands of the vehicle. Side spoiler elements in the front bumper and exterior mirror caps are made of carbon-fibre reinforced plastic (CFRP). The package is rounded off by a diffuser insert at the rear and a rear spoiler in specific geometry.



 $\hfill \Box$  The mirror caps are painted in Black\* high-gloss instead of the body colour. They emphasise the vehicle's athletic look and create an individual appearance.



□ The M high-gloss Shadow Line includes numerous equipment features in Black high-gloss. These include the window recess cover, the window surrounds, the exterior mirror frame, the mirror triangle and blade.



☐ The M seat belts² with belt tensioner and belt force limiter boast an exquisite stitched highlight in the classic M colours.



□ Optional equipment

■ Standard equipment

□ The M Sport braking system<sup>2, \*</sup> has four-piston fixed calipers at the front and single-piston floating calipers at the rear in red with M inscription and features large brake discs to ensure outstanding braking performance.



□ The BMW Live Cockpit Professional\* with navigation function includes two high-quality displays consisting of a high-resolution 10.25" Control Display that can be operated by touch and a fully digital 12.3" instrument display. The BMW Operating System 7 can also be operated via the iDrive Touch Controller<sup>3</sup>.



 $\mbox{\sc d}$  The M Leather steering wheel including multifunction buttons, an M badge and an integrated driver-side airbag is featured in three-spoke design. With a steering wheel rim in leather 'Walknappa' Black with black stitching and contoured thumb rests, it provides a direct, athletic steering experience.



□ The glass sunroof with slide and lift function, including an electric sliding interior roof, anti-trap protection, as well as comfort opening and closing, allows the airflow to be individually regulated to create a pleasant interior climate. The integrated wind deflector prevents draughts from developing in the interior and ensures a lower level of wind noise.



 $\square$  Ambient light, including Ambient contour lighting in the doors, creates a relaxed, cosy lighting atmosphere in the interior. The eleven dimmable lighting designs also include a dynamic function in four applications. The Welcome Light Carpet illuminates the area in front of the vehicle doors when entering and exiting.

Only available for M440i, M440i xDrive and M440d xDrive.

<sup>&</sup>lt;sup>2</sup> Only available for the M440i, M440i xDrive, M440d xDrive and M Sport package

<sup>&</sup>lt;sup>3</sup> For this vehicle model, the touch functionality for the iDrive controller can currently not be offered

<sup>\*</sup>The availability of some equipment features and functions depends on engine variants or additional options. The market and production availability may vary. You can find detailed information about terms, standard and optional equipment at www.bmw.com or at your BMW Partner.



☐ The large full-colour

BMW Head-Up Display¹\*

projects information relevant to
the journey directly into your field
of vision, thereby allowing you
to fully concentrate on driving.
Information such as the current
speed, navigation directions,
Speed Limit Info including noovertaking indicator, along with
telephone and entertainment
lists are displayed, depending
on the equipment.



□ The safety package Driving Assistant<sup>2, \*</sup> includes the camera-based systems front collision warning with braking function, Speed Limit Assist incl. Speed Limit Info with no-overtaking indicator and pre-warning as well as Lane Departure Warning. Additionally, the radar-based equipment includes rear crossing traffic warning, Lane Change Warning and rear collision warning.



 $\square$  BMW Maps – Connected Navigation\* impresses with high accuracy of the predicted arrival time, extremely fast route calculation and simplified destination entry. This is possible through free text input. The cloud-based dynamic route calculation immediately adapts the route recommendation to any changes in the traffic situation.



□ The tonally outstanding Harman Kardon surround sound system features a 464 W digital amplifier, nine channels and 16 speakers. Its sophisticated sound perfectly fills the interior space. Vehicle-specific, speed-dependent equalising precisely compensates for any background driving noise.



□ The latest software version always on board. With Remote Software Upgrade\*, your BMW will always be up to date. You can simply download the upgrades via the My BMW App or via the SIM card installed in the vehicle and then install them. In this way, other available functions in your BMW are also activated.



options chosen. Further optional equipment is required to display specific items.

2 Function may be limited in darkness, fog or bright glare.

cases are available from Original BMW Acceded to do not support the QI standard for inductive

<sup>3</sup> Supports inductive charging for Qi-compatible mobile phones. Special charging cases are available from Original BMW Accessories for selected smartphones that do not support the QI standard for inductive charging.



□ Telephony with wireless charging³ incorporates a wireless charging dock and a second microphone for a better hands-free voice quality for you and your front passenger. A roof aerial connection improves mobile reception. Two mobile telephones and an audio player can be connected simultaneously via Bluetooth. Also included is the technical capacity for a Wi-Fi hotspot.



■ Standard equipment

□ Optional equipment

 $\square$  Contactless opening and closing of the tailgate\* is part of the Comfort access system. In situations where the user's hands are full, all that's necessary is a targeted motion of the foot under the rear bumper and the process is carried out conveniently and automatically. They just need to be carrying the vehicle key with them.



□ The Parking Assistant<sup>4,\*</sup> parks the vehicle independently in cross and longitudinal parking spaces as well as out of longitudinal parking spaces. It is accessed via the parking button or by engaging reverse gear. All steering, driving and braking processes are taken over by the system, you only have to monitor the parking process.



□ Surround View\* includes the camera-based functions Top View, Panorama View and 3D View. Cameras at the front, at the rear and in the exterior mirrors allow a 360° view to be shown on the Control Display, as well as an overhead view. Panorama View makes it easier to approach intersections and driveways with low visibility.



☐ With BMW Gesture Control\*, certain functions can be operated by means of defined hand movements. For certain operations the system will for example recognise gestures such as 'swiping' or 'pointing' for accepting or rejecting an incoming call, or circular motions of the index finger to adjust volume.



☐ The Adaptive M suspension\* can be electrically adjusted at any time to suit the road and driving conditions. You can also adjust the suspension characteristics via the Driving Experience Control to enable your preferred driving style at the time – from comfortable to extremely athletic with markedly agile handling.

in accordance with local road laws.

\*The availability of some equipment features and functions depends on engine variants or additional options. The market and production availability may vary.

You can find detailed information about terms, standard and optional equipment at www.bmw.com or at your BMW Partner.

at **www.bmw.com** or at your BMW Partner.

Some ConnectedDrive Services may differ between countries. Please consult your local BMW partner for more information.

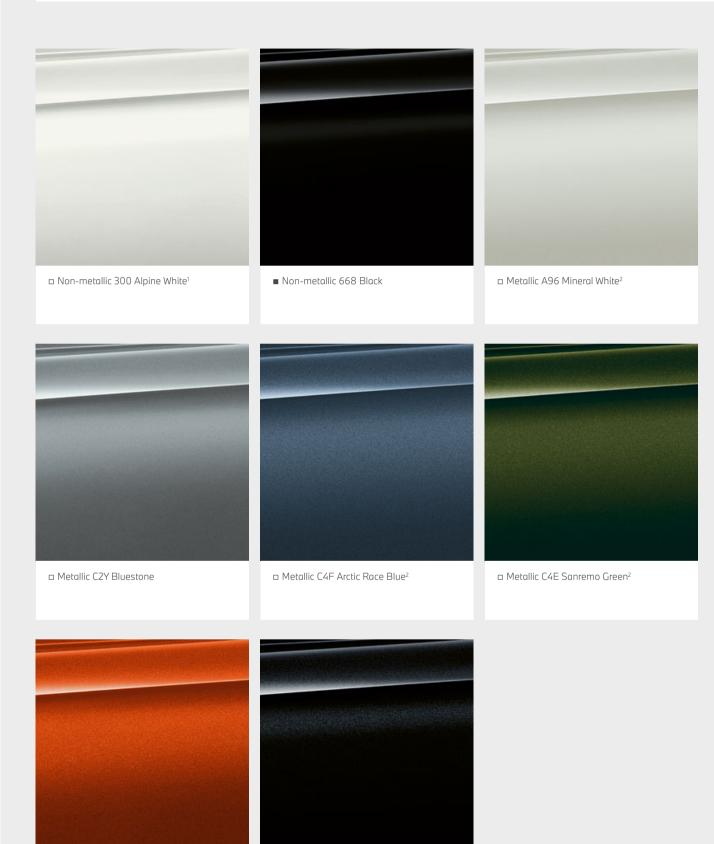
 $<sup>^{\</sup>rm 4}$  The driver is responsible for constantly monitoring the automated parking procedure

EXTERIOR COLOURS. Equipment 36 | 37

Discover even more with the new BMW Products app. Available now, for your smartphone and tablet.

■ Standard equipment

□ Optional equipment



□ Metallic 475 Black Sapphire<sup>2</sup>


M SPORT PACKAGE



**BMW INDIVIDUAL** 



□ BMW Individual special paintwork Brilliant White metallic<sup>2</sup> metallic<sup>2</sup>



□ BMW Individual X1E Frozen Portimao Blue metallic<sup>2</sup>



□ BMW Individual special paintwork Frozen Deep Grey metallic<sup>2</sup>



□ BMW Individual C36 Dravite Grey metallic²



□ BMW Individual C57 Aventurine Red metallic<sup>2</sup>

□ Metallic C1X Sunset Orange

faithfully reproduce the appearance of the original colour. Please discuss your preferred colour choices with your BMW partner or dealership. There you can also see original samples and be assisted with special requests.


<sup>&</sup>lt;sup>1</sup> Available as standard for the M440i, M440i xDrive, M440d xDrive and M Sport package.
<sup>2</sup> Also available as an option for the M440i, M440i xDrive, M440d xDrive and
<sup>3</sup> The availability of some equipment features and functions depends on engine variants or additional options. The market and production availability may vary. M Sport package.

<sup>&</sup>lt;sup>3</sup> Exclusively available for the M440i, M440i xDrive, M440d xDrive and M Sport package. at www.bmw.com or at your BMW Partner.

variants or additional options. The market and production availability may vary.
You can find detailed information about terms, standard and optional equipment

■ Standard equipment □ Optional equipment

SENSATEC	Available with		LEATHER	Available with	
	□ Base model □ M Sport package	Sensatec KHSW perforated Black*	Primine.	□ M Sport package	Leather 'Vernasca' MAFO Canberra Beige with decorative stitching, interior colour Black*
	□ Base model □ M Sport package	Sensatec perforated KHFR Canberra Beige*		□ Base model □ M Sport package	Leather 'Vernosca' MAOI Oyster with decorative stitching, interior colour Black
	□ Base model □ M Sport package	Sensatec perforated KHFS Canberra Beige*		□ M Sport package	Leather 'Vernasca' MAPQ Cognac with decorative stitching, interior colour Black*
	□ Base model □ M Sport package	Sensatec perforated KHKC Cognac*	arrien.	□ Base model □ M Sport package	Leather 'Vernasca' MAG6 Tacora Red with decorative stitching, interior colour Black
	□ Base model □ M Sport package	Sensatec perforated KHG7 Tacora Red*	100000	□ Base model □ M Sport package	Leather 'Vernasca' MAMU Mocha with decorative stitching, interior colour Black
CLOTH-SENSATEC COMBINATION	Available with			□ M Sport package	Leather 'Vernasca' MANL Black, contrast stitching Blue, interior colour Black*
	■ Base model	Cloth/Sensatec combination KFSW Black	inim.	□ Base model □ M Sport package	Leather 'Vernosca' MAH7 Black decor stitching, interior colour Black



colour Black

# Available with



■ M Sport package

Alcantara/Sensatec combination KGNL Black with perforation, accent Blue

**ALCANTARA-**SENSATEC COMBINATION

<sup>\*</sup> The availability of some equipment features and functions depends on engine variants or additional options. The market and production availability may vary. You can find detailed information about terms, standard and optional equipment at **www.bmw.com** or at your BMW Partner.

# WHEELS AND TYRES.

Discover even more with the new BMW Products app. Available now, for your smartphone and tablet.



■ 17" light alloy wheels V-spoke style 778 Reflex Silver, wheel size 7.5J x 17 with 225/50 R17 tyres.



□ 18" light alloy wheels V-spoke style 780 Bicolour Orbit Grey, gloss-lathed, wheel size 7.5J x 18 with 225/45 R18 tyres.



□ 18" light alloy wheels Double-spoke style 782 Bicolour Jet Black uni, glosslathed,wheel size 7.5J x 18 with 225/45 R18 tyres.



□ 18" M light alloy wheels Double-spoke style 848 M Bicolour Jet Black with mixed tyres, gloss-lathed, wheel size front 7.5J x 18 with 225/45 R18 tyres, wheel size rear 8.5J x 18 with 255/40 R18 tyres.<sup>1,2</sup>



□ 19" light alloy wheels Y-spoke style 783 Bicolour Jet Black with mixed tyres and run-flat tyres, gloss-lathed, wheel size front 8J x 19 with 225/40 R19 tyres, wheel size rear 8.5J x 19 with 255/35 R19 tyres.



 $\Box$  19" M light alloy wheels Double-spoke style 791 M Jet Black uni with mixed tyres and run-flat tyres, wheel size front 8J x 19 with 225/40 R19 tyres, wheel size rear 8.5J x 19 with 255/35 R19 tyres.



 $\,\Box$  19" M light alloy wheels Double-spoke style 792 M Bicolour Cerium Grey with mixed tyres and run-flat tyres, gloss-lathed, wheel size front 8J x 19 with 225/40 R19 tyres, wheel size rear 8.5J x 19 with 255/35 R19 tyres.  $^3$ 



 $\scriptstyle\square$  19" BMW Individual light alloy wheels Double-spoke style 793 I Bicolour Orbit Grey with mixed tyres and run-flat tyres, gloss-lathed, wheel size front 8J x 19 with 225/40 R19 tyres, wheel size rear 8.5J x 19 with 255/35 R19 tyres.



 $\Box$  19" M light alloy wheels Double-spoke style 797 M Bicolour Jet Black matt with mixed tyres and run-flat tyres, gloss-lathed, wheel size front 8J x 19 with 225/40 R19 tyres, wheel size rear 8.5J x 19 with 255/35 R19 tyres.\(^1\)

The availability of some equipment features and functions depends on engine variants or additional options. The market and production availability may vary. You can find detailed information about terms, standard and optional equipment at **www.bmw.com** or at your BMW Partner.

# ORIGINAL BMW ACCESSORIES.

■ Standard equipment

□ Optional equipment

o Accessories

Equipment 40 | 41



o Make a strong statement: the M Performance front splitter made of carbon fibre highlights the vehicle's masculine appearance in a highly exclusive manner. A unique motorsport look for anybody who refuses to compromise.



o The lockable BMW ski and snowboard carrier that can be extended on the sides provides secure hold for up to five pairs of skis or snowboards and makes it easier to load higher vehicles. It can be combined with any BMW roof rack and also holds ski poles.



o Gripping facts: Thanks to its Alcantara-lined grip area the M Performance steering wheel provides excellent feel and grip – for a sportier steering feel. Its distinctive design and centre band made of red leather underscore its motorsport style.



o Wireless charging, any time and anywhere: Thanks to the BMW wireless charging station universal the smartphone can be charged comfortably and efficiently without a cable in the vehicle. The mobile phone is saved in a stable and safe way. Especially smart: The integrated powerbank can be removed and enables wireless charging outside the vehicle.




o High-quality 20" M Performance forged wheels Y-spoke style 795 M in Jet Black matt. TPMS summer complete wheel set with run-flat tyres.



o High-quality 18" M Performance light alloy wheels Double-spoke style 796 M in Jet Black matt. TPMS summer complete wheel set with run-flat tyres.



o The M Performance side skirt extension made of carbon fibre visually lengthens the proportions of the vehicle, lending it an even more dynamic appearance.



o Precisely fitted protection against moisture and dirt in the front footwell. Featuring a black design with a stainless steel inlay, they perfectly complement the interior.

<sup>&</sup>lt;sup>1</sup> Only available for the M440i, M440i xDrive, M440d xDrive and M Sport package.
<sup>2</sup> Available as standard for the M440i, M440i xDrive, M440d xDrive and

<sup>&</sup>lt;sup>3</sup> Only available for M440i, M440i xDrive and M440d xDrive.

TECHNICAL DATA. Technical data 42 | 43

BMW 4 Series Coupé	420i 420i xDrive	430i 430i xDrive	M440i <sup>6</sup> M440i xDrive <sup>6</sup> with mild hybrid technology	420d <sup>6</sup> 420d xDrive <sup>6</sup> with mild hybrid technology	430d xDrive <sup>6</sup> with mild hybrid technology	M440d xDrive <sup>6</sup> with mild hybrid technology
--------------------	---------------------	---------------------	--------------------------------------------------------------------------	------------------------------------------------------------------------	---------------------------------------------------------------	----------------------------------------------------------------

Weight							
Unladen weight EU (xDrive)¹	kg	1600 (1665)	1620 (1680)	1770 (1815)	1680 (1745)	(1855)	(1905)
Max. permissible weight (xDrive)	kg	2015 (2080)	2030 (2095)	2190 (2245)	2095 (2165)	(2285)	(2340)
Permitted load (xDrive)	kg	490 (490)	485 (490)	495 (505)	490 (495)	(505)	(510)
Permitted trailer load, unbraked (xDrive) <sup>2</sup>	kg	750 (750)	750 (750)	750 (750)	750 (750)	(750)	(750)
Permitted trailer load, braked, max. 12% gradient/max. 8% gradient (xDrive) <sup>2</sup>	kg	1600/1600 (1800/1800)	1600/1600 (1800/1800)	1800/1800 (1800/1800)	1600/1600 (1800/1800)	(1800/1800)	(1800/1800)
Luggage capacity	I	440	440	440	440	440	440

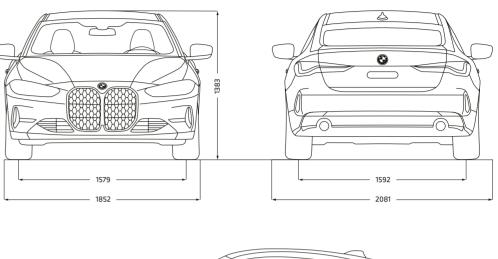
BMW TwinPower Turbo engine <sup>3</sup>							
Cylinders/valves	-	4/4	4/4	6/4	4/4	6/4	6/4
Capacity	cm <sup>3</sup>	1998	1998	2998	1995	2993	2993
Max. output/engine speed	kW/rpm	135/5000-6500	180/4500-6500	275/5500-6500	140-120/4000	210/4000	250/4400
With mild hybrid technology	kW	-	-	+8	+8	+8	+8
Max. torque/engine speed	Nm/ rpm	300/ 1350–4000	400/ 1600–4000	500/ 1900–5000	400/ 1750–2500	650/ 1500–2500	700/ 1750–2250

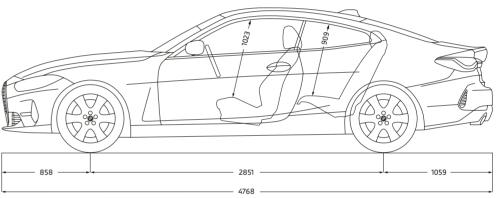
Power transmission						
Type of drive (xDrive) –	Rear wheel (all-wheel drive)	Rear wheel (all-wheel drive)	Rear wheel (all-wheel drive)	Rear wheel (all-wheel drive)	(all-wheel drive)	(all-wheel drive)
Standard transmission (xDrive) –	8-speed Steptronic (8-speed Steptronic)	(8-speed	8-speed Steptronic Sport (8-speed Steptronic Sport)	8-speed Steptronic (8-speed Steptronic)	(8-speed Steptronic)	(8-speed Steptronic Sport)

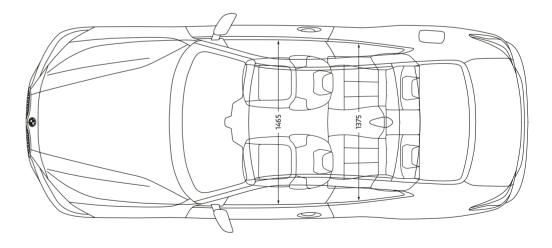
Driving performance							
Top speed (xDrive)	km/h	240 (238)	250 <sup>5</sup> (250) <sup>5</sup>	250 <sup>5</sup> (250) <sup>5</sup>	240-229 (238)	(250) <sup>s</sup>	(250) <sup>5</sup>
Acceleration 0–100 km/h (xDrive)	S	7.5 (7.8)	5.9 (5.7)	4.8 (4.5)	7.1–7.8 (7.4)	(5.1)	(4.6)

Consumption <sup>3,4</sup> – All engines conform to the EU6 standard								
Low (xDrive)	I/100 km	8.8-9.6 (- <sup>7</sup> )	_7 (- <sup>7</sup> )	_7 (11.1–11.7)	5.8-6.3 (6.4-6.8)	(7.7–8.4)	(9.7–10.1)	
Medium (xDrive)	I/100 km	6.4–7.1 (– <sup>7</sup> )	_7 (_7)	_7 (7.5–8.1)	4.5–5.1 (4.8–5.5)	(5.2–5.7)	(5.5-6.0)	
High (xDrive)	I/100 km	5.4–6.1 (– <sup>7</sup> )	_7 (_7)	_ <sup>7</sup> (6.4–7.1)	4.0-4.7 (4.4-4.9)	(4.5-5.0)	(4.7–5.3)	
Maximum value (xDrive)	I/100 km	6.0–6.6 (– <sup>7</sup> )	_7 (_7)	_ <sup>7</sup> (7.0–7.8)	4.6–5.3 (4.9–5.5)	(5.0-5.6)	(5.2–5.9)	
Combined (xDrive)	I/100 km	6.3–7.0 (– <sup>7</sup> )	_7 (- <sup>7</sup> )	_ <sup>7</sup> (7.5–8.2)	4.6-5.2 (4.9-5.5)	(5.2–5.8)	(5.7–6.3)	
Exhaust emissions standard (type-certified)	-	EU6d	EU6d	EU6d	EU6d	EU6d	EU6d	
Combined CO <sub>2</sub> emissions (xDrive)	g/km	143–159 (– <sup>7</sup> )	_7 (-7)	_ <sup>7</sup> (170–186)	119–136 (129–144)	(137–152)	(150–164)	
Tank capacity, approx.	I	59	59	59	59	59	59	

Wheels/tyres						
Tyre size (xDrive)	225/50 R17 Y	225/50 R17 Y	Front: 225/45 R18 Y Rear: 255/40 R18 Y	225/50 R17 Y	225/50 R17 Y	Front: 225/45 R18 Y Rear: 255/40 R18 Y
Wheel size (xDrive)	7.5 J x 17	7.5 J x 17	Front: 7.5 J x 18 Rear: 8.5 J x 18	7.5 J x 17	7.5 J x 17	Front: 7.5 J x 18 Rear: 8.5 J x 18
Material	Light alloy	Light alloy	Light alloy	Light alloy	Light alloy	Light alloy







All dimensions in the technical drawing are given in millimetres. Dimensions for the M440i, M440i xDrive and M440d xDrive may vary.

The figures for performance, fuel consumption and  $CO_2$  emissions refer to vehicles with standard transmission.

- <sup>1</sup> The EC unladen weight refers to a vehicle with standard equipment and does not include any optional extras. The unladen weight includes a 90% full tank and a driver weight of 75 kg. Optional equipment may affect the weight of the vehicle, the payload and the top speed if the selected equipment has an impact on the vehicle's
- <sup>2</sup> The actual total weight of the trailer must not exceed the maximum trailer load, taking into account the maximum tow bar download.

  <sup>3</sup> Performance data of petrol engines apply to vehicles using RON 98 fuel. Fuel consumption data apply to vehicles using reference fuels in accordance with EU Regulation 2007/715. Unleaded RON 91 and higher with a maximum ethanol content of 10% (E10) may also be used. BMW recommends RON 95 super unleaded petrol.
- 4 Official data for fuel consumption and CO<sub>2</sub> emissions was determined in accordance with the prescribed measuring procedure and corresponds to European Regulation (EC) 715/2007 in the applicable version. For ranges, data determined as per WLTP takes into account any optional equipment (available on the German market in this case). For vehicles that have been newly type approved since 1 January 2021, only the official data according to WLTP exists. For more information about NEDC and WLTP measuring procedures visit  ${\color{blue} www.bmw.com/wltp}$
- <sup>5</sup> Electronically limited.
- <sup>6</sup> This engine version is not available in all countries. For further information, please contact your local BMW Partner.
- <sup>7</sup> Provisional figures; any missing figures were unavailable at the time of publication.







# ALL BMW MODELS IN ONE APP.

DOWNLOAD THE **BMW Products** APP NOW AND DISCOVER THE PLEASURE OF DRIVING.

# BMW M440i xDRIVE:

BMW TwinPower Turbo 6-cylinder petrol engine, 285 kW, 19" M light alloy wheels Double-spoke style 797 M Bicolour, exterior colour in Arctic Race Blue metallic, BMW Laserlight, Instrument panel in Sensatec, Sport seats in leather 'Vernasco' Cognac with decorative stitching, BMW Individual interior trim finishers Aluminium fabric high-gloss.

This brochure describes the model, features and configuration options in vehicles available to the international/global market. There may be deviations from the features and configuration options described in this brochure, in terms of the standard and optional equipment for the model specified for the South African market. For more precise information about country-specific vehicle versions, please contact your local BMW dealership or visit www.bmw.co.za. Subject to change in design and equipment. E&OE.

### BMW DECYCLING

BMW minimizes the impact on the environment over the entire life of a vehicle – from manufacturing to use and service to recycling. The foundation stone for its environmentally sound recycling is already laid during the development and production of every new BMW vehicle. By consistently applying "Design for Recycling", BMW ensures the efficient recycling of its end-of-life vehicles.

### **ENVIRONMENTALLY SOUND VEHICLE UTILIZATION.**

The recycling of end-of-life vehicles takes place in recognised dismantling plants for end-of-life vehicles. Every kilogram of car scrap is fed into the ecologically and economically optimal recovery route. Valuable raw materials are returned to the production cycle and the environment is relieved. The controlled return, pre-treatment, dismantling and recovery of the residual vehicle are the four stages of environmentally sound recycling of end-of-life vehicles.

© BMW AG, Munich, Germany. Not to be reproduced wholly or in part without prior written permission of BMW AG, Munich.

411 004 143 24 1 2022 CB.